

Journal of Animal Diversity

Volume 5, Issue 3 (2023)

Online ISSN 2676-685X

Research Article

http://dx.doi.org/10.61186/JAD.2023.5.3.5

Survival strategy–Temporal segregation of different age and sex classes of a Bengal tiger (*Panthera tigris tigris* Linnaeus) population in Pench Tiger Reserve, Madhya Pradesh India

Aniruddha Majumder 💿

Madhya Pradesh State Forest Research Institute, Polipathar, Jabalpur-482008 (M.P.), India **Corresponding author*^{\Box}*: aniruddha.tiger@gmail.com*

Citation: Majumder, A. (2023). Survival strategy–Temporal segregation of different age and sex classes of a Bengal tiger (*Panthera tigris tigris Linnaeus*) population in Pench Tiger Reserve, Madhya Pradesh India. *Journal of Animal Diversity*, 5 (3): 43–54. http://dx.doi.org/10.61186/JAD.2023.5.3.5

Abstract

Received: 12 August 2023 Accepted: 23 October 2023 Published online: 22 December 2023 Temporal activity patterns of different age and sex classes of a Bengal tiger population were studied at Pench Tiger Reserve, Madhya Pradesh between May 2006 and July 2009 using systematic camera traps. Based on the exact time of photo-capture tigers, information on temporal activity patterns of following age and sex categories of individual tigers (resident male (n= 55 photographs), female with cubs or breeding female (n= 70 photographs), female without cubs or non-breeding female (n= 72 photographs) and transient male (n= 42 photographs)) were recorded. Breeding females utilized significantly different activity period compared to transient males (P< 0.001) and females without cubs (P<0.001). Overall activity period between breeding female and resident male did not differ significantly (P >0.6) during the study period. The observed temporal segregation may provide valuable information on cub survival strategies adopted by breeding tigresses, potentially enhancing their reproductive success in a tropical deciduous forest. The adoption of camera trap-based population monitoring studies is advocated for the reproductive behavior of elusive large carnivores such as tigers in the wild on a long-term basis.

Key words: Activity time scale, behavior ecology, Central Indian Landscape, survival pattern

Introduction

Animal behavior is an important component of conservation biology (Berger-Tal et al., 2011) and, hence, is of considerable interest to researchers and wildlife managers (Caro and Durant, 1995). Behavioral studies can increase our understanding of species' habitat requirements (Pienkowski, 1979), reproductive behavior (Cant, 2000) and dispersal or migration (Doerr et al., 2011), and elucidate impacts of habitat fragmentation (Merckx and Van Dyck, 2007) or climate change (Moller, 2004). Animal behavior can also be a useful monitoring tool, with individual- and group-level responses used to evaluate the impacts of management (Morehouse et al., 2016). It is important, therefore, to incorporate behavior into conservation planning; its omission limits efficacy of conservation actions and could lead to failure (Berger-Tal et al., 2011).

Quantifying the behavior of wild animals presents significant challenges. Direct observation of animals can allow the evaluation of individual responses to environmental stimuli. Furthermore, only a limited number of species and habitats are amenable to direct, field-based observations (e.g. larger species and those that can be habituated; and in open and accessible habitats). Many of these have already been the focus of direct behavioral research (Schaller, 1967; Kruuk, 1972; Caro, 1994) or may be atypical of more habitats that are common and can lead to inconsistent results (Mills, 2014).

The activity pattern of a species is an important aspect of its behavioral ecology, reflecting physiological characteristics and ecological interactions (Norris et al., 2010; Frey et al., 2017; Leuchtenberger et al., 2018). How an animal uses time and distributes its activity within the diel cycle is an important niche dimension (Norris et al., 2010; Pianka, 1973). In general, species regulate their activity according to the daily light-dark cycle and may increase activity in a particular period. This allows their classification as diurnal or nocturnal, crepuscular or even cathemeral (Mistlberger and Antle, 2011). Wild animal species could be most active either during daytime or at night or even at dawn and dusk depending upon their circadian rhythm, which in turn depends upon various bodily physiological processes. Detailed information on activity rhythms is crucial in understanding species ecology, adaptation to the environment, and reasonable management strategies for biodiversity conservation. Activity pattern by ecologically similar carnivores were demonstrated in diverse systems (Chen et al., 2009; Di Bitetti et al., 2009; Hayward and Slotow, 2009). The daily activity rhythms of wildcat species, such as - tiger (Panthera tigris Linnaeus), leopard (Panthera pardus Linnaeus), puma (Puma concolor Linnaeus), jaguar (Panthera onca Linnaeus), Iriomote cat (Prionailurus iriomotensis Imaizumi), Eurasian lynx (Lynx lynx Linnaeus), wildcat Felis silvestris Schreber and leopard cat (Prionailurus bengalensis Kerr) are usually nocturnal or crepuscular (Seidensticker, 1976; Majumder et al., 2012b; Heurich et al., 2014; Tang et al., 2019; Lazzeri et al., 2022).

Although an increasing number of studies have documented animal activity patterns, time partitioning strategies are still poorly understood. For carnivores, temporal activity is likely largely driven by the circadian activity of their main prey species (Ramesh et al., 2012), as well as by thermoregulation constraints that are influenced by time of the day and season (Pigeon et al., 2016). Understanding activity patterns of large mammalian carnivores is particularly important because in some regions large carnivores frequently come into conflict with humans through livestock predation. Carnivore activity patterns have mostly been studied using VHF radio-tracking (Avenant and Nel, 1998), sensors to record activity data (Cozzi et al., 2012), GPS telemetry (Martins and Harris 2013), or camera trapping (Foster et al., 2010). Camera trapping is ideally suited to investigating activity patterns of predators and other wildlife. In addition to eliminating the need for animal capture, camera traps provide date and time-specific information on occurrence of a variety of species, thereby allowing investigations of interspecific competition (de Satgé et al., 2017; Majumder et al., 2012a) and predator-prey interactions (Ramesh et al., 2012; Puls et al., 2021).

Activity pattern of tigers have been observed either through direct observation from hide (Schaller, 1967), radio-telemetry (Seidensticker, 1976; Chundawat et al., 2002; Majumder et al., 2012) or through camera traps (Ramesh et al., 2012; Majumder et al., 2012b). Presently, time-stamped camera data are increasingly used to study temporal patterns in species and community ecology, including species' activity patterns and niche partitioning. A tiger's time is largely consumed by the need to find food, and tigers typically travel widely to find enough to eat. Not surprisingly, there are few reliable estimates of the distances travelled in the course of a night's hunting. While some hunting activity occurs in the daytime, tigers are mostly nocturnal, exhibiting a pattern of activity that coincides roughly with that of their principal prey (Sunquist, 1981; Seidensticker and McDougal, 1993; Sunquist et al., 1999; Karanth and Sunquist, 2000; Ramesh et al., 2012). However, understanding of the temporal activity patterns amongst various age-sex classes of tiger population in a tropical forest area found to be very crucial for its ecological understanding and effective management. I hypothesize that breeding tigers adopt strategies to survive and ensure cub survival, and in doing so might partition activity time with males/nonbreeding females. In this paper, I examined temporal activity patterns of various age and sex classes of a tigers in Pench Tiger Reserve, Madhya Pradesh, to better understand their survival strategy in the tropical forest of Central India. I do this with a first-of-its-kind study of tiger survival strategy and breeding biology using camera trap based temporal activity pattern. Maffei et al. (2002) suggested that monitoring mammals by means of 24-hour camera traps provides reliable data on activity pattern of that species. Since this is a non-invasive tool, it presents advantages over other techniques such as telemetry, which requires economic, human and time resources and sometimes results in less information than that can be obtained with the camera traps in periods of 2 or 3 months (Karanth and Nichols, 1998). While critics suggest drawbacks of old small data sets and short span of time but owing to the importance of the species and the ecosystem, every bit of information is crucial for the management, which need to be interpreted with caution. Our data set was used to investigate our hypothesis within the lifespan of the tiger. On average, a tiger lives 12-15 years in the wild. So it was crucial to examine whether the ecological strategy adopted by various age and sex classes of tigers could impact their survival, and eventually population growth or not. This study provided important ecological insight conservation to communities as the study site i.e. Pench Tiger Reserve (Pench) along with Kanha Tiger Reserve constitutes one of the 11 level-I 'Tiger Conservation Units' (TCU) in India classified by Wikramanayake et al. (1998), where tiger population acts as source population in central Indian Landscape (Jhala et al., 2011).

Material and Methods

Study area

The 758 km² of Pench, Madhya Pradesh comprises of Pench National Park or PNP (292 km²), Pench Wildlife Sanctuary or PWS (118 km²) and Reserved Forest (348 km²). The broadly classified forest types of Pench are tropical dry deciduous and tropical moist deciduous forests (Champion and Seth, 1968). Teak *Tectona grandis* L. and its associated species in the area represent a transition from tropical dry deciduous to tropical moist deciduous forests (Fig. 1). The terrain is undulating (350–650 m) in most areas of the tiger Reserve. The climate of Pench is sub-tropical characterized by winter (October-February), summer (March-June) and monsoon (July-September) with a mean annual rainfall of 1400 mm. Temperature ranged from 2 °C in winter to 49.5 °C in summer during the study period. The draw drowns area coming under the submergence of Totladoh reservoir is 11.7 km² and covers 1.55% of Pench (Sankar et al., 2001). As summer approaches, these areas, from where the water gradually recedes downstream, turns into lush green meadows attracting high numbers of wild herbivores. Apart from tiger, the other carnivore species found in Pench are leopard, dhole (Cuon alpinus Pallas), jackal (Canis aureus Linnaeus) and jungle cat (Felis chaus Schreber). The wild ungulates found here are chital (Axis axis Erxleben), sambar (Rusa unicolor Kerr), nilgai (Boselaphus tragocamelus Pallas), gaur (Bos gaurus Smith), barking deer (Muntiacus muntjak Zimmerman), chousingha (Tetracerus quadricornis Blainville) and wild pig (Sus scrofa Linnaeus) (Majumder, 2011).

No human habitation is found inside the intensive study area (ISA) i.e. PNP and PWS (410 km²) during the study period between 2006 and 2009. However, domestic livestock such as buffaloes (*Bubalis bubalis*) and cattle (*Bos indicus*) graze along the boundaries of the ISA (Dungariyal, 2008; Majumder, 2011). During this period, there were over 51,648 inhabitants in 107 villages around the notified buffer zone of Pench Tiger Reserve. The locals are predominantly tribal (62%) belonging to Gond and Baiga community.

Study design

A pair of camera traps i.e one opposite to another were deployed in a systematic 2 km X 2 km grid, covering $\geq 250 \text{ km}^2$ (Table 1 and Fig. 2) and the average minimum distance between two camera locations varied from 1.5 to 2 km. Active and passive infrared-triggered camera traps were used for the present study. Active infrared trail monitoring system consisted of two units: a transmitting unit that sends an infrared beam, and a receiving unit which is set across the target area. A picture is taken when the infrared beam is broken. Passive infrared systems are single units that use heat and motion detector to trigger the camera. Various combinations of remotely triggered "camera traps" have been used to arrive at a reliable estimate of the population of tigers in different tiger reserves. I used widely available film camera system in active infrared trail monitoring system i.e. Trailmaster[™] and Infrared Digital camera system MoltreTM IR and White Flash between May 2006 and July 2009. Camera traps have been deployed in the systematic grid to avoid any spatial gap. Camera trap locations have been selected based on the indirect evidences of tigers. To maximize the capture, camera traps were placed in the best suitable spot in the grid. Camera trapping devices were placed one opposite to another to photograph simultaneously both flanks of an animal. To eliminate mutual flash interference, the two cameras were not positioned directly facing each other.

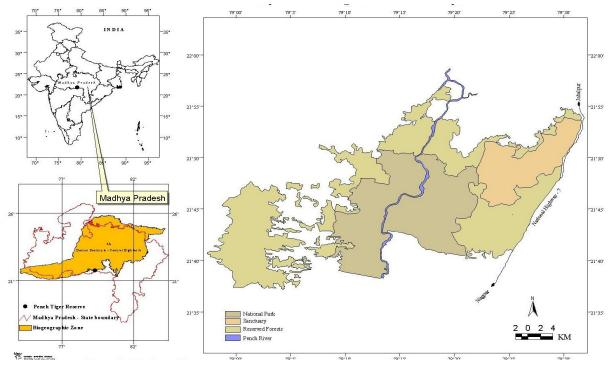


Figure 1: Study area Pench Tiger Reserve, Madhya Pradesh (Source: WII report).

Table 1: Characteristics of camera trap efforts used during the sampling period in Pench Tiger Reserve, Madhya

 Pradesh (2006 to 2009).

Session	Period	MCP (sq km)	Total no of CT	Total Number of Trap days	Total Trap nights
1	27-5-06 to 31-7-06	151	36	65	2376
2	23-1-08 to 28-5-08	274	52	127	6604
3	17-1-09 to 15-6-09	274	50	150	7500

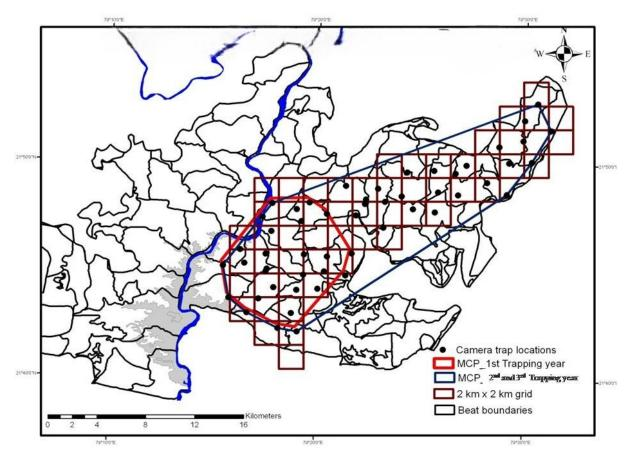


Figure 2: Camera trap locations in Pench Tiger Reserve, Madhya Pradesh, India.

The camera delay was set at minimum (0.1=6 sec for) both active and thermal sensor cameras and 1 min for passive motion sensor cameras) to minimize chances of missing pairs or cubs with mother and based on our initial trial and error approach keeping the gait and the size of the animal., No bait or lure was used to attract tigers towards the camera stations. Proper camouflaging of cameras was done to avoid trap shyness (Majumder et al., 2017). Even I moved camera traps $\pm 100 \text{ m}$ from original locations to reduce instances of trap shyness and increase the probability of capture. New spots were selected based on the available tiger signs.

All camera traps were monitored on a daily basis and data were recorded in a standard format for each year. To minimize bias in the identification process, all tiger photographs were examined independently by one person. Each photograph of an individual represented a capture occasion. To maintain independency in pictures clicked, a gap of 45 minutes were kept as per the standard protocol followed in All India Tiger Estimation programme (Jhala et al., 2015) and also based on the local field knowledge. While pooling of camera trap photographs, based on field observations, two hour time intervals were kept to study activity patterns of various age and sex classes of tiger.

Age sex categories

An understanding of the organization of a population is important for its long term conservation as it gives

us information not only on the internal balance between various components [age and sex] of the population of a species, but also how various components of a population interact with their environment (Majumder et al., 2017). In accordance with Burlow et al. (2009), Karanth and Stith (1999) and Majumder et al. (2017), following age-sex categories of tiger have been assessed for the present study, 1) Resident male - this category includes only those adult male tigers found with established territories ≥ 2 years in the study area, 2) Female tiger with cubs - this category includes only those adult female tigers found with established territories ≥ 2 years in the study area and with cubs, 3) Transient male- this category includes only those male tiger capture once throughout the trapping session and not photo-captured in subsequent trapping occasions. 4) Non breeding female or female without cubs- Female tiger photo-captured without cubs and 5) Cubs - this category includes age class of tiger ≤ 12 months.

The study area management has an excellent practice of regular tracking and monitoring of resident tigers by camp elephants which also enhanced the accuracy on breeding and non-breeding individuals. To cross validate the camera trap data set, information of radio collared individuals and regular monitoring data have been used.

Data Analysis

As camera traps were operated for 24 hrs basis during the study period, information on temporal activity pattern was obtained for different age and sex categories of tiger. No significant (p> 0.06) difference was observed between their seasonal activity patterns hence their total photographs were pooled for three years (2006, 2008 and 2009) into two hour time categories. Watson U² test (Mardia and Jupp, 2000) in Oriana Version 3 (Kovach Computing Services) was performed to evaluate the difference in time activities between different age and sex categories.

Overlapping of activity period

To illustrate the temporal segregation, I investigate the overlapping on activity pattern between aforesaid age and sex classes of tigers. Following combinations of age and sex classes i.e. i) Resident breeding male and female with cubs, ii) female with cubs and female without cubs, iii) Resident breeding male and transient male, iv) Female with cubs and transient male, v) Female without cubs and transient male and vi) Resident breeding male and Female without cubs were compared using T test and One-Way Analysis of Variance (Zar, 1984) by NCSS software (NCSS 2021, v21.0.2) (Ridout and Linkie, 2008). The pattern of overlap on activity periods would help us to determine their coexistence pattern and avoidance in a deciduous forest. The temporal activity of age and sex of tigers may reflect trade-offs between avoidance of competitors and optimizing reproductive success.

Results

Based on the exact time of photo-capture of identified various age and sex categories of individual tiger: such as Resident male (n= 55 photographs), female with cubs or breeding female (n= 70 photographs), female without cubs or non-breeding female (n= 72 photographs) and transient male (n= 42 photographs), information on temporal activity patterns of tigers were recorded. Detail of male, female and cub populations have been given in Table 2.

Overlapping of activity period

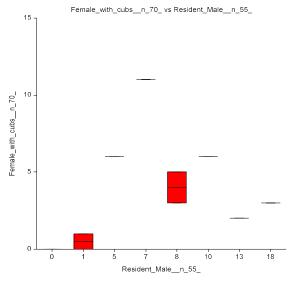
Activity period of resident male, female with cubs, female without cubs and transient male tigers were compared to study any significant overlap on their activity periods (Figs. 3–8). It was observed from both T test and One-Way Analysis of Variance that breeding female i.e female with cubs significantly utilized different activity period with transient male (P<0.0001) and female without cubs (P< 0.0001) whereas overall activity period between breeding female and resident male did not differ significantly (P >0.6) during the study period. Resident male significantly differed on activity time period with transient male without cubs (P< 0.0001) but not with female without cubs (P >0.08).

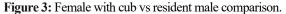
Discussion

An important aspect in temporal activity pattern studies show animals' behavioral responses to other individuals in the population. Patterns of cooccurrence among sympatric large predators i.e. tiger and leopard are governed by their density, distribution, diet, activity overlaps, and behavioral strategies (Chatterjee et al., 2023). Amongst mammals, the activity of predators is often synchronized with the activity of their prey (Daan and Aschof, 1981; Zielinski et al., 1983; Monterroso et al., 2013), or shaped by the need of avoidance of humans or other competitors (Wang et al., 2015; Mori et al., 2020; Murphy et al., 2021). As a matter of fact, nocturnal activity is one of the strategies that wildlife adopts to avoid encounters with humans (Gaynor et al., 2018; Nickel et al., 2020). Wildcats show several physical and physiological adaptations to nocturnal or crepuscular activity, mainly involving hunting and courtship behavior. These adaptations include an acute auditory sense, an improved tactile sense from vibrissae and other hair tufts, and an acute sense of smell for maximizing the activity at dark (Tabor, 1983), which may explain why they are mostly reported as nocturnal species.

Table 2. Por	ulation estim	ation of tiger in	Pench Tiger	Reserve Madhy	va Pradesh ((2006 to 2009)
1 abic 2. 10p	Julution country	anon or uger m.	i enen i igei	reserve, mauny	a r radesh (2000 10 2007).

1		8	8	, ,	(
Year	Parameters	Ν	No of Capture	p-hat M (h)	Population ±SE M (h)	Cubs
2006	Male	3	48	0.18	3±0.01	8
	Female	11	42	0.04	13.9±2.5	
	Over all	14	90	0.06	17±2.6	
	Male	6	33	0.05	6.6±2.6	
2007-2008	Female	12	38	0.02	12±0.9	19
	Over all	18	71	0.02	22.1±4.4	
	Male	8	18	0.015	8.2±2.6	
2009	Female	9	18	0.01	13.5±5.9	6
	Over all	17	45	0.011	21.1±2.4	





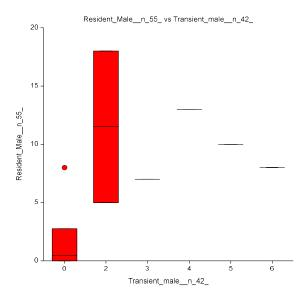


Figure 5: Resident male vs transient male comparison.

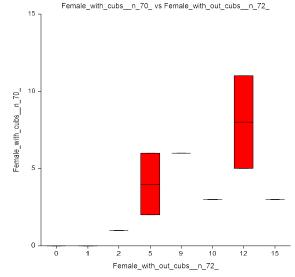


Figure 4: Female with cub vs female without cub comparison.

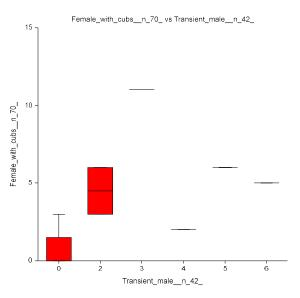


Figure 6: Female with cub vs transient male comparison.

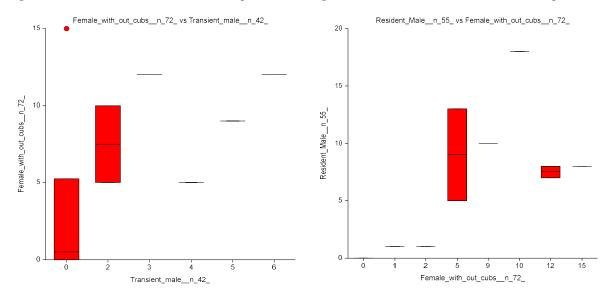


Figure 7: Female without cub vs transient male comparison. Figure 8: Resident male vs female without cub comparison.

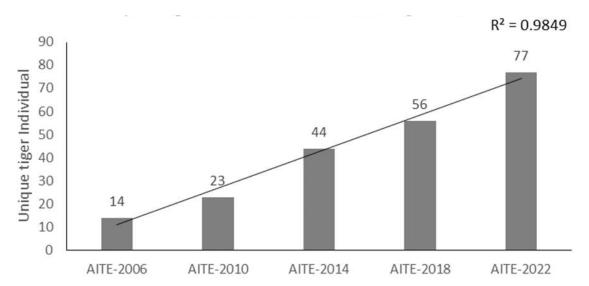


Figure 9: Unique tiger population growth rate in Pench Tiger Reserve, M.P. based on various cycles of All India Tiger Estimation (AITE) (Data Source: National Tiger Conservation Authority and Wildlife Institute of India's tiger estimation reports).

Various age and sex classes of tiger used different temporal activity peak in the present study, potentially to enhance their reproductive success and survival strategy. According to Singh et al., (2014), "Observations and results from behavioral decisions made by tigers are important to understand the species and the factors that facilitate their conservation". Breeding tigress might adopt a strategy to protect her cubs from infanticide, utilizing different temporal activity periods compared to female without cubs and transient male tigers. In many instances of non-parental infanticide observed in carnivores, especially in cats, the male of species kills the cubs of a female to make her sexually receptive. Novak (1999) recorded transient/floating male committed infanticide of tiger cubs of other male. Baker et al., (2012) observed, female jaguar did not tolerate the presence of non-parent male in fear of infanticide. Packer and Pusey (1983) reported that, new males of a lion pride killed any existing young cubs fathered by the defeated male lion and Macdonald (1984) observed that, as many as 80% of lion cubs die before they reach the age of two due to infanticide by non-parent male.

Resident breeding male and female with cubs utilized the same activity peak. I speculate this might to ensure survival of their cubs, and protect them from possible infanticide from other males. Interestingly, parental care by male tiger was also reported in the wild at various study sites of India (Majumder et al., 2013; Gupta, 2016). Although adult male tigers are largely solitary (Schallar, 1967; Sunquist, 1981), according to Cavalcanti and Gese (2009), "A species may be considered solitary, but an individual may eventually meet with conspecifics". Barlow et al. (2009) observed that loss of resident males increases cub mortality substantially through infanticide and temporarily limits the supply of individuals available for replacing residents who die. The high survival rate of cubs (> 73%) in Pench might be due to protecting strategy adopted by residential breeding male in their early growing stage (Majumder et al., 2017).

The transient male showed significant differences (P < 0.001) in temporal activity pattern with resident adult male, which could be to reduce intra-specific competition (Schaller, 1967). Resident male tigers compete for access to breeding females and territory sizes expand and contract depending on the number of resident females a male can successfully defend (Schaller, 1967; Majumder et al., 2012). Previous studies revealed that intense competition among male tigers to access breeding females, just acquiring a territory and defending it long enough to mate, results in high turnover rates and large differences in reproductive success among territory holders. Intra-specific fighting and incidences of infanticide, especially in high-density tiger populations, often accompany changes in territory holders (Sunquist, 2010).

The present study is probably the first it kind to determine temporal segregation of various ageclasses of tiger as their survival strategy using camera trap devices. Monitoring of large carnivores is extremely difficult owing to its extensive spatiotemporal distribution, secretive life, low detectability and low densities (Majumder et al., 2017). However, issues regarding sampling design in a camera trap studies have received less attention (Silver et al., 2004). Since the data collected from this study seems adequate to answer various questions pertaining to sampling design, I attempted to do so.

During the study period the trapping area was expanded from the first trapping session to the rest of the trapping sessions due to availability of trapping resources. Since tigers are long-lived (Sunquist, 1981; Smith, 1993) and sampling was carried out between

100 and 150 days during the present study, it was found that the sample population was demographically closed and assumption of demographic and geographic closure was not violated. Based on the empirical data from my present study, the observed temporal segregation in various age and sex classes may provide insight on cub survival strategies adopted by breeding tigresses, finally, aiming at their reproductive success in a tropical deciduous forest. Apart from high prey density and proactive management intervention, the strategy adopted by various age and sex classes of tigers might be one of the most important reasons for constant increase in tiger numbers in this tropical deciduous forest. Results of various cycles of All India Tiger Estimation (AITE) programme has revealed a gradual increase of tiger population over the period from 2006 to 2022 (Fig. 9) ($R^2 = 0.9849$) in Pench Tiger Reserve, Madhya Pradesh (Jhala et al., 2008, 2011, 2015, 2019; Qureshi et al., 2023).

Conserving tiger in any human dominated landscape of India is a daunting task for forest managers. In the Indian sub-continent most of the forested habitat is fragmented and connected by narrow corridors (Jhala et al., 2011). Therefore it is vital that this critical nursery of tiger is protected and should be monitored regularly, using advanced scientific tools and technologies. This paper will act as a catalyst, advancing the adoption of camera trap based reproductive behavioral study of any illusive large carnivore at *in situ* condition.

Acknowledgements

Data used in this article was collected during my PhD work under Wildlife Institute of India (WII) Dehradun, so, I deeply indebted to my PhD supervisors Dr. K. Sankar (Retired Scientist WII) and co-guide Professor Qamar Qureshi (Scientist, WII) for their extended support, guidance and never ending encouragements. I am extremely grateful to all Chief Wildlife Wardens of Madhya Pradesh Forest Department, all Field Directors and officials of Pench Tiger Reserve (M.P.) for their support and permission to carry field research work during the study period. I deeply acknowledged Mr Subharanjan Sen (APCCF Wildlife, MP Forest) for sharing few of his older tiger photographs of Pench Tiger Reserve, M.P with me. I am also thankful to Dr Santanu Basu, of WII and field assistants and frontline forest staff of Pench for their support during field data collection. Last but not least, my heartfelt thanks to Officials of my current employer Madhya Pradesh State Forest Research Institute, Jabalpur especially both Director and Deputy Director. I sincerely thank Professor Uma Ramakrishnan (Faculty, NCBS Bangalore) for her valuable scientific suggestions during native English editing. A special thanks to both of these anonymous reviewers for their technical input in this manuscript.

Author contributions

Aniruddha Majumder has collected and analyzed data and written this Manuscript by himself.

Conflict of interest

I declare that there are no conflicting issues related to this research article.

References

Avenant, N. L. and Nel, J. J. (1998). Home-range use, activity, and density of caracal in relation to prey density. *African Journal of Ecology*, 36 (4): 347–359.

https://doi.org/10.1046/j.1365-2028.1998.00152.x

- Baker, W. K. Jr and Law, C. (Eds.) (2012). Guidelines for the captive management of Jaguars. American Zoo and Aquarium Association. pp. 8–16.
- Barlow, A. C. D., C., McDougal, J. L. D., Smith, B., Gurung, S. R., Bhatta, S., Kumal, B., Mahato and Tamang, D. B. (2009). Temporal variation in tiger (*Panthera tigris*) populations and its implications for monitoring. *Journal of Mammalogy*, 90 (2): 472–478. https://doi.org/10.1644/07-MAMM-A-415.1
- Berger-Tal, O., T., Polak, A., Oron, Y., Lubin, B. P., Kotler and Saltz, D. (2011). Integrating animal behavior and conservation biology: a conceptual framework. *Behavior Ecology*, 22 (2): 236–239. https://doi.org/10.1093/beheco/arq224
- Cant, M. A. (2000). Social control of reproduction in banded mongooses. *Animal Behavior*, 59 (1): 147–158. https://doi.org/10.1006/anbe.1999.1279
- Caro, T. M. (1994). Cheetahs of the Serengeti Plains: group living in an asocial species. University of Chicago Press, Chicago, 500 pp.
- Caro, T. and Durant, S. M. (1995). The importance of behavioral ecology for conservation biology: examples from Serengeti carnivores. *In Sinclair* A.R.E. and Arcese P. (Eds), *Serengeti II: Dynamics, Management, and Conservation of an Ecosystem.* University of Chicago, Chicago, USA. pp. 451–472.
- Cavalcanti, S. M. C. and Gese, E. M. (2009). Spatial ecology and social interactions of jaguars (*Panthera onca*) in the southern Pantanal, Brazil, *Journal of Mammalogy*, 90 (4): 35–945. https://doi.org/10.1644/08-MAMM-A-188.1
- Champion, H. G. and Seth, S. K. (1968). A revised survey of the forest types of India. Manager of Publications, Govt. of India Press, New Delhi, India. 404 pp.
- Chatterjee, A. B., Sankar, K., Jhala, Y. V. and Qureshi, Q. (2023). Spatio-temporal patterns of co-occurrence of tigers and leopards within a protected area in central India. *Web Ecology*, 23 (1): 17–34. https://doi.org/10.5194/we-23-17-2023

- Chen, M. T., Tewes, M.E., Pei, J. J. and Grassman, L. I. (2009). Activity patterns and habitat use of sympatric small carnivores in southern Taiwan. *Mammalia*, 73 (1): 20–26. https://doi.org/10.1515/MAMM.2009.006
- Chundawat, R. S., Gogate, N. and Malik, P. K. (2002). Understanding tiger ecology in the Tropical Dry Forest of Panna Tiger Reserve. WII Technical Report, 105 pp.
- Cozzi, G., Broekhuis, F., McNutt, J. W., Turnbull, L. A., Macdonald, D. W. and Schmid, B., (2012). Fear of the dark or dinner by moonlight? Reduced temporal partitioning among Africa's large carnivores. *Ecology*, 93 (12): 2590–2599. https://doi.org/10.1890/12-0017.1
- Daan, S. and Aschof, J. (1981). Short-term rhythms in activity, *In:* Aschof, J. (Ed.), *Biological rhythms*. Springer, Boston, USA. pp. 491–498.
- de Satgé, J., Teichman, K. and Cristescu, B. (2017). Competition and coexistence in a small carnivore guild. *Oecologia*, 184: 873–884. https://doi.org/10.1007/s00442-017-3916-2
- Di Bitetti, M. S., Di Blanco, Y.E., Pereira, J.A., Paviolo A. and Pe' Rez, I. J. (2009). Time partitioning favors the coexistence of sympatric crab-eating foxes (*Cerdocyon thous*) and Pampas foxes (*Lycalopex gymnocercus*). Journal of Mammalogy, 90 (2): 479–490. https://doi.org/10.1644/08-MAMM-A-113.1
- Doerr, V. A. J., Barrett, T. and Doerr, E. D. (2011). Connectivity, dispersal behaviour and conservation under climate change: a response to Hodgson et al., Connectivity and dispersal behaviour. *Journal of Applied Ecology*, 48 (1): 143–147.

https://doi.org/10.1111/j.1365-2664.2010.01899.x

- Dungariyal, N. S. (2008). Management plan of Pench Tiger Reserve, Madhya Pradesh. 233 pp.
- Foster, R. J., Harmsen, B. J. and Doncaster, C. P. (2010). Habitat use by sympatric jaguars and pumas across a gradient of human disturbance in Belize. *Biotropica*, 42 (6): 724–731. https://doi.org/10.1111/j.1744-7429.2010.00641.x
- Frey, S., Fisher, J.T., Burton, A.C. and Volpe, J. P. (2017). Investigating animal activity patterns and temporal niche partitioning using cameratrap data: challenges and opportunities. *Remote Sensing in Ecology and Conservation*, 3 (3): 123–132.

https://doi.org/10.1002/rse2.60

Gaynor K. M., Hojnowski, C. E., Carter, N. H. and Brashares, J. S. (2018). The infuence of human disturbance on wildlife nocturnality. *Science*, 360 (6394): 1232–1235. https://doi.org/10.1126/science.aar7121

Gupta, R. (2016). The misnomer called Zalim: Life through the eyes of T 25. *SAVEUS Journal*, September-November issue: 58–63.

- Hayward, M. W. and Slotow, R. (2009). Temporal partitioning of activity in large African carnivores: tests of multiple hypotheses. *South African Journal of Wildlife Research*, 39 (2): 109–125. https://doi.org/10.3957/056.039.0207
- Heurich, M., Hilger, A., Küchenhoff, H., Andrén, H., Bufka, L., Krofel, M., Mattisson, J., Odden, J., Persson J., Rauset G. R., Schmidt, K. and Linnell, J. D. (2014). Activity patterns of Eurasian lynx are modulated by light regime and individual traits over a wide latitudinal range. *PLoS One.* 9 (12): e114143. https://doi.org/10.1371/journal.pone.0114143
- Jhala, Y. V, Qureshi, Q. and Nayak, A. K. (Eds.) (2019). Status of tigers, co-predators and prey in India 2018. Summary Report. National Tiger Conservation Authority, Government of India, New Delhi and Wildlife Institute of India, Dehradun. TR No./2019/05, 40 pp.
- Jhala, Y. V., Qureshi, Q. and Gopal, R. (Eds.) (2015). The status of tigers, co-predators and prey in India 2014. National Tiger Conservation Authority, New Delhi and Wildlife Institute of India, Dehradun. TR2015/021, 456 pp.
- Jhala, Y. V., Qureshi, Q., Gopal, R. and Sinha, P. R. (2011). Status of tigers, co-predators and prey in India. National Tiger Conservation Authority, Govt. of India, New Delhi and Wildlife Institute of India, Dehra Dun. TR 08/001. 151 pp.
- Jhala, Y. V., Gopal, R. and Qureshi, Q. (2008). Status of tigers, co-predators and prey in India. National Tiger Conservation Authority, Govt., of India, New Delhi and Wildlife Institute of India, Dehra Dun. TR 2011/003. 302 pp.
- Karanth, K. U. and Nichols, J. D. (1998). Estimation of tiger densities in India using photographic captures and recaptures. *Ecology*, 79 (8): 2852–2862. https://doi.org/10.1890/0012-9658(1998)079[28 52E OTDII]2.0.CO;2
- Karanth, K. U. and Stith, B. M. (1999). Prey depletion as a critical determinant of tiger population viability, *In:* Seidensticker, J., Christie, S. and Jackson, P. (Eds.), *Riding the Tiger: Tiger conservation in humandominated landscapes*. Cambridge University press, London, U.K. pp. 100–113.
- Karanth, K. U. and Sunquist, M. E. (2000). Behavioural correlates of predation by tiger (*Panthera tigris*), leopard (*Panthera pardus*) and dhole (*Cuon alpinus*) in Nagarahole, India. *Journal of Zoology* (London). 250 (2): 255–265. https://doi.org/10.1017/S0952836900002119
- Kruuk, H. (1972). *The Spotted Hyaena*. University of Chicago Press, Chicago, USA. 352 pp.
- Lazzeri, L., Fazzi, P., Lucchesi, M., Mori, E., Velli, E., Cappai, N., Ciuti, F., Ferretti, F., Fonda, F., Paniccia, C. and Pavanello, M. (2022). The rhythm of the night: patterns of activity of the European wildcat in the Italian peninsula. *Mammalian Biology*, 102 (5–6): 1769–1782. https://doi.org/10.1007/s42991-022-00276-w

Leuchtenberger, C., Zucco, C. A., Ribas, C., Magnusson, W. and Mour~ao, G. (2014). Activity patterns of giant otters recorded by telemetry and camera traps. *Ethology, Ecology and Evolution*, 26: 19–28.

https://doi.org/10.1080/03949370.2013.821673

- Leuchtenberger, C., de Oliveira, Ê. S., Cariolatto, L. P. and Kasper, C. B. (2018). Activity pattern of medium and large sized mammals and density estimates of *Cuniculus paca* (Rodentia: Cuniculidae) in the Brazilian Pampa. *Brazilian Journal of Biology*, 78 (4): 697–705. https://doi.org/10.1590/1519-6984.174403
- Macdonald, D. (2007). The Encyclopedia of Mammals. Oxford University Press, New York: Facts on File. 930 pp. https://doi.org/10.1093/acref/9780199206087.001.0001
- Maffei, L., Noss, A. J., Cuéllar, E. and Rumiz, D. I. (2005). Ocelot (*Felis pardalis*) population densities, activity, and ranging behaviour in the dry forests of eastern Bolivia: data from camera trapping. *Journal of Tropical Ecology*, 21 (3): 349–353.

https://doi.org/10.1017/S0266467405002397

- Majumder, A. (2011). Prey selection, food habits and population structure of sympatric carnivores; tiger, leopard and dhole in Pench Tiger Reserve, Madhya Pradesh, India. Ph.D. Thesis. Saurastra University, Rajkot, Gujrat, India. 239 pp.
- Majumder, A., Sankar, K. and Naik, K. (2013). Collarwali- An insight into the secret family life of a remarkable Pench Tigress- *Sanctuary Asia Magazine*, August issue. pp. 76–80.
- Majumder, A., Qureshi, Q., Sankar, K. and Kumar, A. (2017). Long-term monitoring of a Bengal tiger (*Panthera tigris tigris*) population in a human-dominated landscape of Central India. *European Journal of Wildlife Research*, 63 (1): 1–11.

https://doi.org/10.1007/s10344-016-1070-5

- Majumder, A., Basu, S., Sankar, K., Qureshi, Q., Jhala, Y. V. and Gopal, R. (2012a). Prey selection, food habits and temporal activity patterns of sympatric carnivores in Pench Tiger Reserve, Madhya Pradesh, Central India. *Journal* of Scientific Transaction in Environmental and Technovation, 5 (3): 110–120.
- Majumder, A., Basu, S., Sankar, K., Qureshi, Q., Jhala, Y. V. and Nigam, P. (2012b). Home ranges of the radio-collared Bengal tigers (*Panthera tigris tigris* L.) in Pench Tiger Reserve, Madhya Pradesh, Central India. Wildlife Biology in Practices, 8 (1): 36–49. https://doi.org/10.2461/wbp.2012.8.4
- Mardia, K. V. and Jupp, P. E. (2000). *Statistics of directional data*. Second Edition. John Wiley and Sons, Chicester, USA. 380 pp.

- Martins, Q. and Harris, S. (2013). Movement, activity and hunting behaviour of leopards in the Cederberg mountains, South Africa. *African Journal of Ecology*, 51 (4): 571–579. https://doi.org/10.1111/aje.12068
- Merckx, T. and Van Dyck, H. (2007). Habitat fragmentation affects habitat-finding ability of the speckled wood butterfly *Pararge aegeria* L. *Animal Behaviour*, 74 (4): 1029–1037. https://doi.org/10.1016/j.anbehav.2006.12.020
- Mills, M. G. L. and Mills M. E. J. (2014). Cheetah cub survival revisited: a re-evaluation of the role of predation, especially by lions, and implications for conservation. *Journal of Zoology*, 292 (2): 136–141. https://doi.org/10.1111/jzo.12087
- Mistlberger, R. E. and Antle, M. C. (2011). Entrainment of circadian clocks in mammals by arousal and food. *Essentials in Biochemistry*, 49 (June): 119–136. https://doi.org/10.1042/bse0490119
- Moller, A. P. (2004). Protandry, sexual selection and climate change. *Global Change Biology*, 10 (12): 2028–2035. https://doi.org/10.1111/j.1365-2486.2004.00874.x
- Monterroso, P., Alves, P. C. and Ferreras, P. (2014). Plasticity in circadian activity patterns of mesocarnivores in southwestern Europe: implications for species coexistence. *Behaviour Ecology Sociobiology*, 68 (September): 1403–1417. https://doi.org/10.1007/s00265-014-1748-1
- Morehouse, A. T., Graves, T.A., Mikle, N. and Boyce, M. S. (2016). Nature vs nurture: evidence for social learning of conflict behaviour in grizzly bears. *PLoS ONE*, 11 (11): e0165425. https://doi.org/10.1371/journal.pone.0165425
- Mori, E., Bagnato, S., Serroni, P., Sangiuliano, A., Rotondaro, F., Marchianò, V., Cascini, V., Poerio, L. and Ferretti, F. (2020). Spatiotemporal mechanisms of coexistence in an European mammal community in a protected area of southern Italy. *Journal of Zoology*, 310 (3): 232–245. https://doi.org/10.1111/jzo.12743
- Muhly, T. B., Semeniuk, C., Massolo, A., Hickman, L. and Musiani, M. (2011). Human activity helps prey win the predator-prey space race. *PLoS ONE*, 6 (3): e17050.

https://doi.org/10.1371/journal.pone.0017050

- Murphy, A., Diefenbach, D. R., Ternent, M., Lovallo, M. and Miller, D. (2021). Threading the needle: how humans influence predator–prey spatiotemporal interactions in a multiple-predator system. *Journal of Animal Ecology*, 90 (10): 2377–2390 https://doi.org/10.1111/1365-2656.13548
- Nickel, B. A., Suraci, J. P., Allen, M. L. and Wilmers, C. C. (2020). Human presence and human footprint have non-equivalent effects on wildlife spatiotemporal habitat use. *Biological Conservation*, 241 (1): 108383 https://doi.org/10.1016/j.biocon.2019.108383

- Norris, D., Michalski, F. and Peres, C. A. (2010). Habitat patch size modulates terrestrial mammal activity patterns in Amazonian forest fragments. *Journal of Mammalogy*, 91 (3): 551–560. https://doi.org/10.1644/09-MAMM-A-199.1
- Novak, R. M. (1999). Walker's Mammals of the World. Sixth Edition. Johns Hopkins University Press, Baltimore, USA. 550 pp. https://doi.org/10.56021/9780801857898
- Packer, C. and Pusey, A. E. (1983). Adaptations of female lions to infanticide by incoming males. *American Naturalist*, 121 (5): 716–28. https://doi.org/10.1086/284097
- Pianka, E. R. (1973). The structure of lizard communities. Annual Review of Ecology and Systems, 4 (1): 53–74. https://doi.org/10.1146/annurev.es.04.110173.000413
- Pienkowski, M. W. (1979). Differences in habitat requirements and distribution patterns of plovers and sandpipers as investigated by studies of feeding behaviour. *Verhandlungen der Ornithologische Gesellschaft in Bayern*, 23: 105–124.
- Pigeon, G., Festa-Bianchet, M., Coltman, D. W. and Pelletier, F. (2016). Intense selective hunting leads to artificial evolution in horn size. *Evolutionary Applications*, 9 (4): 521–530. https://doi.org/10.1111/eva.12358
- Puls, S., Teichman, K. J., Jansen, C., O'Riain, M. J. and Cristescu, B. (2021). Activity patterns of leopards (*Panthera pardus*) and temporal overlap with their prey in an arid depredation hotspot of southern Africa. *Journal of Arid Environments*, 187 (1): 104430. https://doi.org/10.1016/j.jaridenv.2020.104430
- Qamar, Q., Jhala, Y. V., Yadav, S. P. and Mallick, A. (2023). Status of tigers, co-predators and prey in India, 2022. National Tiger Conservation Authority, Government of India, New Delhi, and Wildlife Institute of India, Dehradun, India. 483 pp.
- Ramesh, T., Kalle, R., Sankar K. and Qureshi, Q. (2012). Spatio-temporal partitioning among large carnivores in relation to major prey species in Western Ghats. *Journal of Zoology*, 287: 269–275. https://doi.org/10.1111/j.1469-7998.2012.00908.x
- Ridout, M. S. and Linkie, M. (2009). Estimating overlap of daily activity patterns from camera trap data. *Journal of Agriculture Biology and Environmental Statistics*, 14 (3): 322–337. https://doi.org/10.1198/jabes.2009.08038
- Sankar, K., Qureshi, Q., Mathur, V.B., Mukherjee, S.K., Areendran, G., Pasha, M. K. S., Thapa. R. and Lal, P. (2001). Mapping of the Protected Area (PA) and surrounding areas in Pench Tiger Reserve, Madhya Pradesh: a consultancy task assignment report under the India-Eco- development project for Pench Tiger Reserve, Madhya Pradesh. Final Report, Wildlife Institute of India, Dehra Dun, India. 130 pp.
- Schaller, G. B. (1967). *The deer and the tiger*. University of Chicago Press, Chicago, USA. 384 pp.

- Seidensticker, J. (1976). On the ecological separation between tigers and leopards. *Biotropica*, 8 (4): 225–234. https://doi.org/10.2307/2989714
- Seidensticker, J. and McDougal, C. (1993). Tiger predatory behaviour, ecology and conservation. Symposium. *Zoological Society of London*, 65(2): 105–25. https://doi.org/10.1093/oso/9780198540670.003.0 006
- Silver, S. C., Ostro, L. E., Marsh, L. K., Maffei, L., Noss, A.J., Kelly, M.J., Wallace, R.B., Gomez H. and Ayala, G. (2004). The use of camera traps for estimating jagur (*Panthera onca*) abundance and density using capture/recapture analysis. *Oryx*, 38 (2): 148–154.
 - https://doi.org/10.1017/S0030605304000286
- Singh. R, Nigam, P., Qureshi, Q., Sankar, K., Krausman, P. and Goyal, S. (2014). Strategy of female tigers to avoid infanticide. *Current Science*, 107 (9): 1595–1597.
- Smith, J. L. D. (1993). The role of dispersal in structuring the Chitwan tiger population. *Behaviour*, 124 (3–4): 165–195. https://doi.org/10.1163/156853993X00560
- Sunquist, M. E. (1981). The social organization of tigers (*Panthera tigris*) in Royal Chitwan National Park. *Smithsonian Contribution to Zoology*, 336: 1–98. https://doi.org/10.5479/si.00810282.336
- Sunquist, M. E. (2010). What Is a Tiger? Ecology and Behavior, *In:* Tilson, R. L. and Nyhus, P. J. (Eds.), *Tigers of the world*. Noyes Publications, Park Ridge, New Jersey, USA. pp. 19–33. https://doi.org/10.1016/B978-0-8155-1570-8.00002-5
- Sunquist, M. E., Karanth, K.U. and Sunquist, F. (1999). Ecology, behaviour and resilience of the tiger and its conservation needs, *In:* Seidensticker, J., Christie, S. and Jackson, P. (Eds.), *Riding the tiger; tiger conservation in human dominated landscapes*. Cambridge University Press, Cambridge, UK. pp. 5–18.
- Tabor, R. K. (1983). *The wildlife of the domestic cat.* Arrow Books Editions, London, UK. 240 pp.
- Tang, X., Tang, S., Menghe, D., Li X, W., Bao, C., Xiang, and Bao, W. (2019). A study of population size and activity patterns and their relationship to the prey species of the Eurasian Lynx using a camera Ttapping approach. *Animals*, 9 (11): 1–12 https://doi.org/10.3390/ani9110864
- Wang, Y., Allen, M. L. and Wilmers, C. C. (2015). Meso-predator spatial and temporal responses to large predators and human development in the Santa Cruz Mountains of California. *Biological Conservation*, 190 (4): 23–33 https://doi.org/10.1016/j.biocon.2015.05.007

Wikramnayeke, E. D., Dinerstein, E., Robinson, J.G., Karanth, K.U., Rabinowitch, A.R., Olson, D., Mathew, T., Hedao, P., Conor, M., Hemeley, G. and Bloze, D. (1998). An ecology based approach to setting priorities for conservation of tigers *Panthera tigris*, in the wild. *Conservation Biology*, 12 (4): 865–78.

https://doi.org/10.1046/j.1523-1739.1998.96428.x

- Zar, J. H. (1984). Biostatistical analysis. Second edition. Englewood Cliffs, NJ: Prentice Hall, USA. 130 pp.
- Zielinski, W. J., Spencer, W. D. and Barrett, R. H. (1983). Relationship between food habits and activity patterns of pine martens. *Journal of Mammalogy*, 64 (3): 387–396. https://doi.org/10.2307/1380351